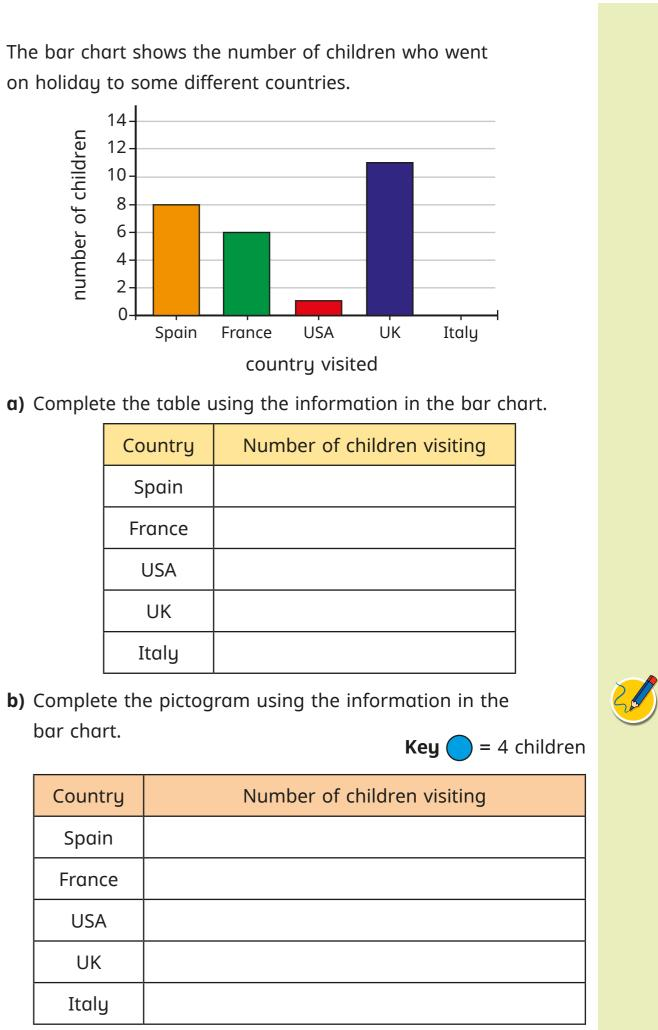
Interpret charts

White Rose Maths

2



Country	Num
Spain	
France	
USA	
UK	
Italy	

bar chart.

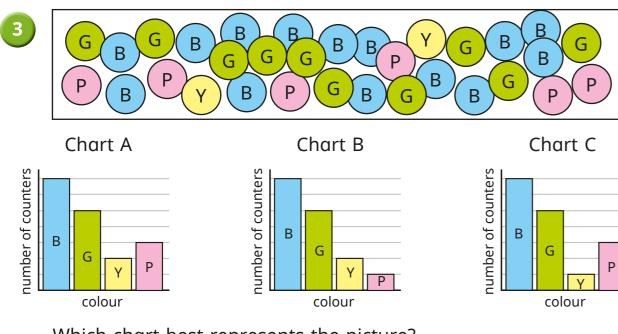
Country	Numb
Spain	
France	
USA	
UK	
Italy	

The pictogram shows the number of ice creams sold in a shop.

Key \overleftrightarrow = 2 ice creams

	Ice cream flavour	Number of ice creams sold	
	vanilla		
	chocolate		
	strawberry	\mathbf{Q}	
	mint choc		
a) The shop sold six chocolate ice creams. What mistake has Tiny made?			
	b) How many chocolate ice creams were sold?		
	c) How many vanilla ice creams were sold?		
	d) How many strawberry ice creams were sold?		
	e) Seven mint choc ice creams were sold.		

Complete the pictogram to show this.

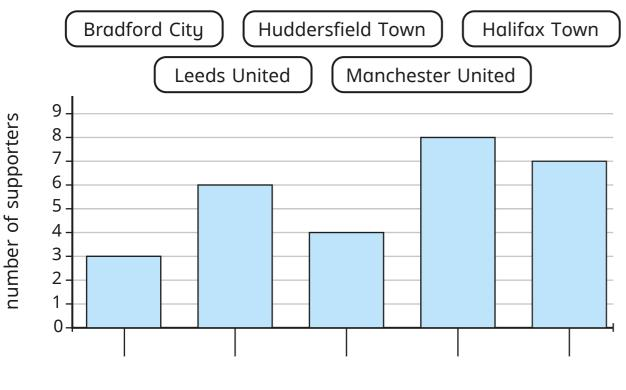


Which chart best represents the picture?

Talk to a partner about the reasons for your choice.

Use the clues to label the bar chart.

- The number of Huddersfield Town supporters is half the number of Halifax Town supporters.
- More people support Halifax Town than support any other team.
- More people support Manchester United than Leeds United.
- There is 1 less supporter of Bradford City than Halifax Town.



5

Four classes of children were asked what their favourite animals are. Match the tables to the charts.

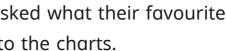
Class A	
dog	8
cat	2
rabbit	7
snake	12

Class B	
dog	4
cat	1
rabbit	3
snake	4

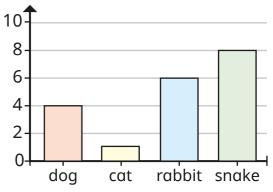
Class C	
dog	4
cat	1
rabbit	6
snake	8


Class D	
dog	8
cat	2
rabbit	7
snake	3

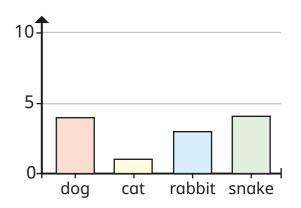
football team











Key 📃 = 4 children		
dog		
cat		
rabbit		
snake		

